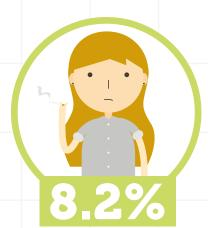


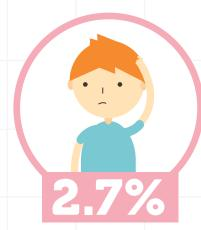
Are young people still smoking in the UK?



OVERALL BEHAVIOUR



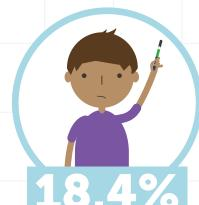
of 15 year olds in **England currently** smoke



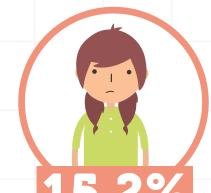
of 15 year olds in **England occasionally** smoke



of 15 year olds in **England regularly** smoke



of 15 year olds in **England have tried** e-cigarettes



of 15 year olds in

England have tried other tobacco products

GENDER



Girls are more likely to smoke tobacco products than boys.



How many 15 year olds **currently** smoke?

of girls

9.8% 6.6%

of boys

How many 15 year olds regularly smoke?

of girls

of boys

occasionally smoke?

3.7%

of girls


1.8% of boys

How many 15 year olds have tried other tobacco products?

L6.6% 13.8%

of girls

of boys



Boys are **more likely** to try e-cigarettes than girls

of boys have tried e-cigarettes

of girls have tried e-cigarettes

Join the debate. Get inspired.

www.social-change.co.uk

Data from the What About YOUth (WAY) survey, 2014/15 was used for this infographic.



SEXUALITY

LGBTQ youth are more likely to smoke.











How many young people currently smoke?







of homosexuals

of bisexuals

How many young people have

tried e-cigarettes?









How many young people occasionally smoke?

2.5% of heterosexuals 5.9% of homosexuals

of bisexuals identify as 'other' How many young people have tried other tobacco products?

14.9%

of heterosexual

18.9% of homosexuals

26.2%

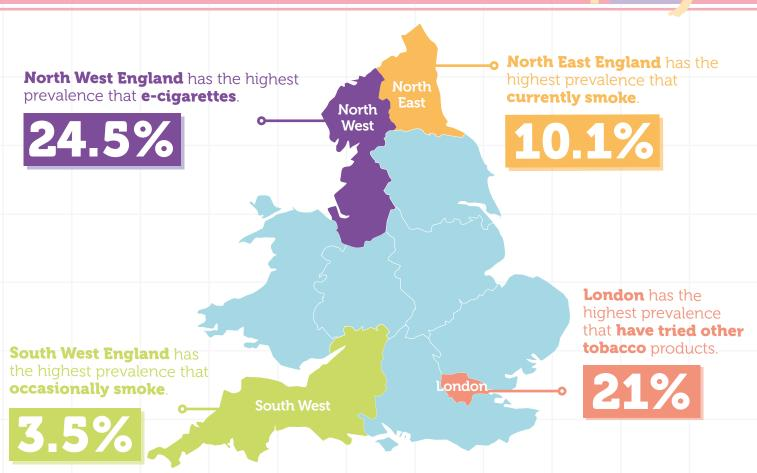
of bisexuals

14.1% identify as 'other'

REGIONAL BREAKDOWN

Young people in the **North of England** are more likely to be **current smokers**.





Join the debate. Get inspired.

www.social-change.co.uk

